# From Data Collection to Development Effectiveness



IATI Community Exchange Copenhagen, March 2023

Emergentally.







## Liberia Ministry of Finance and Development Planning: Nathan Lloyd

- MFDP requested the development of the Project Dashboard in 2019, which was supported by ODI and financed by the Swedish government.
- This request flows from the National Aid and NGO Policy recently adopted by Liberia.
- Support will be taken forward by Emergentally as part of efforts to strengthen the sustainability of the system, including by offering the system to other countries.

## Emergentally.

We work with civil servants, policy makers, and development partners.

- Focus on your development effectiveness challenges with a preference for long-term engagements.
- Consider software development and data management as tools rather than objectives in themselves.
- Collaboration with software developers based in the country or region of the client.

# From Data Collection to Development Effectiveness

- 1. Data collection a strategic issue
- 2. Simplifying data collection using the Project Dashboard and IATI
- 3. Turning attention back to development effectiveness

## 1. Data collection

Getting good quality data as a strategic challenge

## Examples of data required by Liberia

- Project name
- Description
- Objectives
- Start and end date of project
- MTEF Projection (once per year, for the coming 3 years)

- Project cost
- Project code
- Disbursements (quarterly)
- Implementing organisation
- Alignment with SDGs

### Data collection is difficult

#### Example of Liberia:

- Many projets (497 ongoing)
- Many development partners (around 32), resident and non-resident

#### Challenges:

- For government: reconciling data collected with data already in the system
- For Development Partners: exporting and sharing data from internal systems

## The experience of legacy systems

2017 study: among 75 installations of AIMS (Aid Information Management Systems):

- 12 are active (online and updated at least once in the past 6 months)
- 27 are online, but without currently updated data
- 32 are no longer online

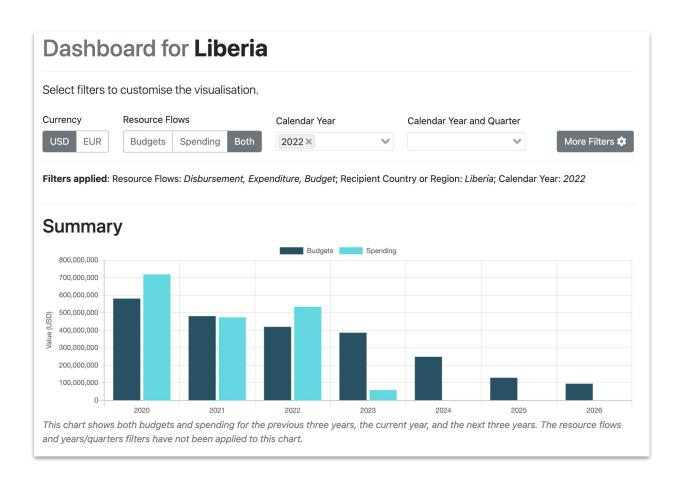
=> what lessons can we draw from this experience?

## Lessons from this experience

#### Systems require:

- User-friendly data entry and reporting tools
- Summary view of the data by development partner or sector
- Simple to use without frequent training
- Data required for country-specific processes (budget, planning)
- A sustainable business model

## A big step forward: Country Development Finance Data (IATI)



- Visualisation by reporting organisation, sector or country
- Customised dashboards
- Files formatted according to the needs of governments

## Why a country system is still needed

- Data collection
  - Partial publication need to supplement missing data
  - Non-publication need to collect data for certain partners (+ govt)
  - Validation by development partners
- Policy questions
  - What should be included?

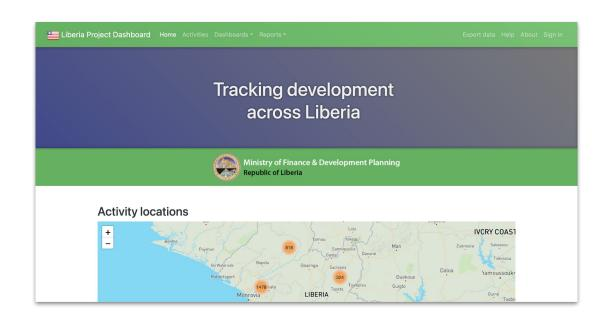
- Curation of data
  - Handling data quality issues
  - Overcoming double-counting

- Contextualisation of data
  - Budget classifications
  - Particular needs
     (functionalities, types of projects)
- ⇒ Respond to the **specific needs** of each country

## 2. Simplifying data collection

Using the Project Dashboard and IATI data

## Liberia Project Dashboard



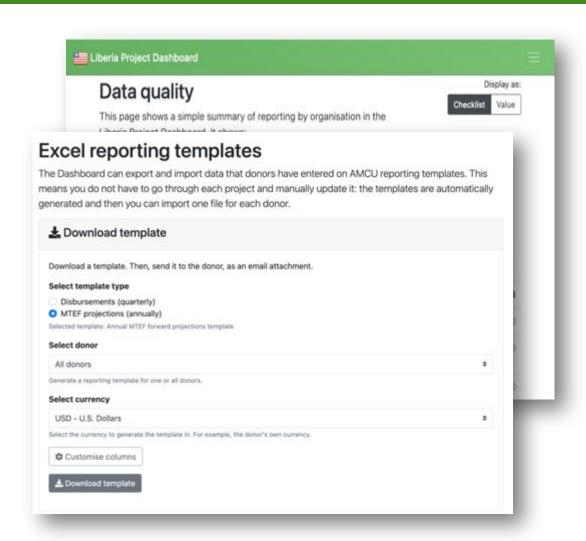
https://liberiaprojects.org

- Developed since 2019, for the Government of Liberia
- Made public in December 2020
- Since 2021: IATI import launched
- Financed by Sweden
- Continual development

## Simplifying manual data collection

- Fast and user-friendly interface
- Upload data using Excel templates
- Monitoring data quality

... but also: IATI import



## Context: the IATI Accra Statement

## INTERNATIONAL AID TRANSPARENCY INITIATIVE ACCRA STATEMENT

#### 4th September 2008

We, representatives of developed countries responsible for promoting development and Heads of multilateral and bilateral development institutions, and representatives of philanthropic foundations, meeting in Accra on 4 September 2008:

 Welcome the commitments in the draft Accra Agenda for Action by all donors to "publicly disclose regular, detailed and timely information on volume, allocation and when, available, results of development expenditure to enable more accurate budget, accounting and audit by developing countries", "support information systems for managing aid"; and "provide full and timely information on annual commitments and actual disbursements'

## Why use IATI data?

#### 1. Improve data quality

- More detailed data
- Automatic currency conversion

#### 2. Reduce the burden of data collection

- Automated daily updates
- Overcoming issue of donor responsiveness
- Clearer process for reconciliation
- Overcoming manual data entry challenges

#### 3. Discover new activities

Import detailed project data

## Our strategy for using IATI data

#### 1. Prioritisation

The largest Development Partners (75% of spend)

#### 2. Validation

- Contacting DP country offices
- ... and those at HQ (responsible for IATI publication)

#### 3. Integration

 Technical work, taking into account differences in the data, as well as the benefits and challenges of the data published by each DP

## Progress

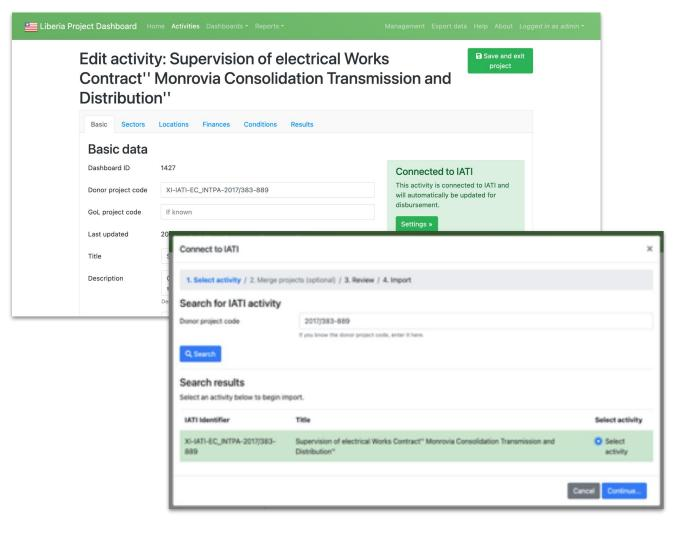
Liberia is the only country with an IATI integration currently in use, using the Project Dashboard.

#### Automatically importing data for:

- African Development Bank
- European Union
- World Bank (from Client Connection, so not fully automated)

Undertaking further discussions with DPs before importing data for Sweden, UK and USAID.

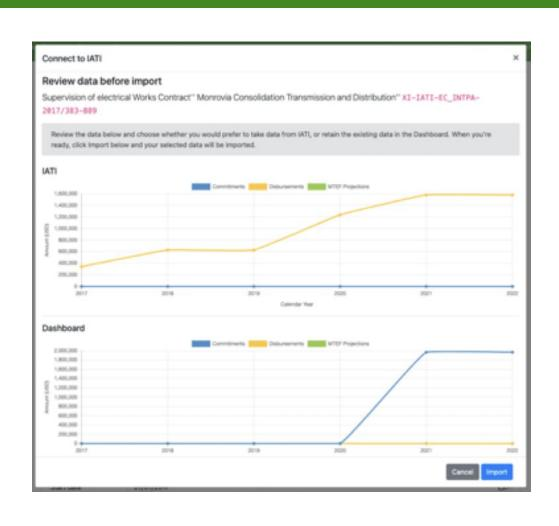
# How IATI import works: 1/ Select a project



- Search for a project using the project code
- Retrieve data from Datastore Classic
- Select the relevant activity

(Example of an EU project)

# How IATI import works: 2/ Verification through preview



- Shows a simple summary of data in IATI and in the Dashboard.
- Possibility to import data selectively (e.g. only disbursements, and not commitments).

Language \*



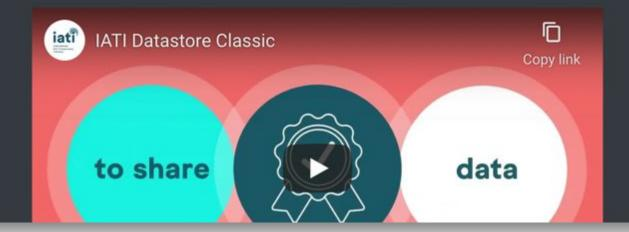
## IATI Datastore Classic

The classic version of the IATI Datastore, reloaded.

Access 1,058,097 activities and 7,956,254 transactions.

**Datastore fully operational** 

Last updated: 2 hours ago



## Meeting our objectives



## Improve data quality a. Avoid keying errors

- b. Handle currency conversion issues
- c. Obtain the full history of a project's transactions



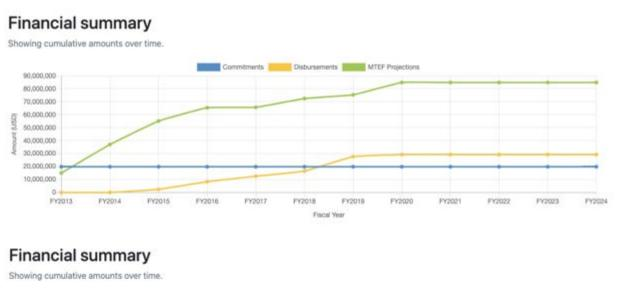
#### 2. Reduce burden of data collection

- a. Don't have to request quarterly disbursement data for imported projects
- b. Don't have to manually key in data, often for a large number of projects

#### 3. Discover new projects

a. Import detailed project data

## Before import

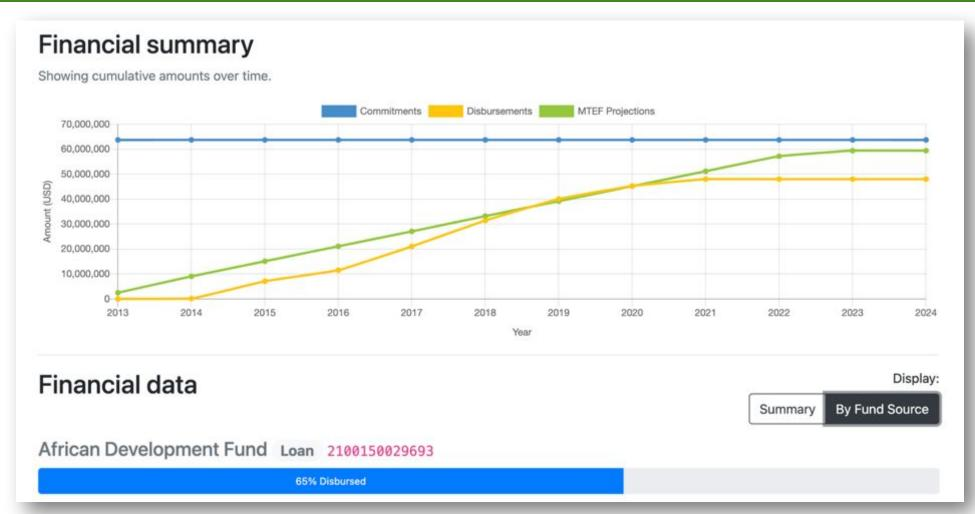


TSF component (grant)



ADF component (loan)

## After import



Fish Town Harper Road Project-Phase I: Paving of Harper to Karloken: <a href="https://liberiaprojects.org/activities/317">https://liberiaprojects.org/activities/317</a>

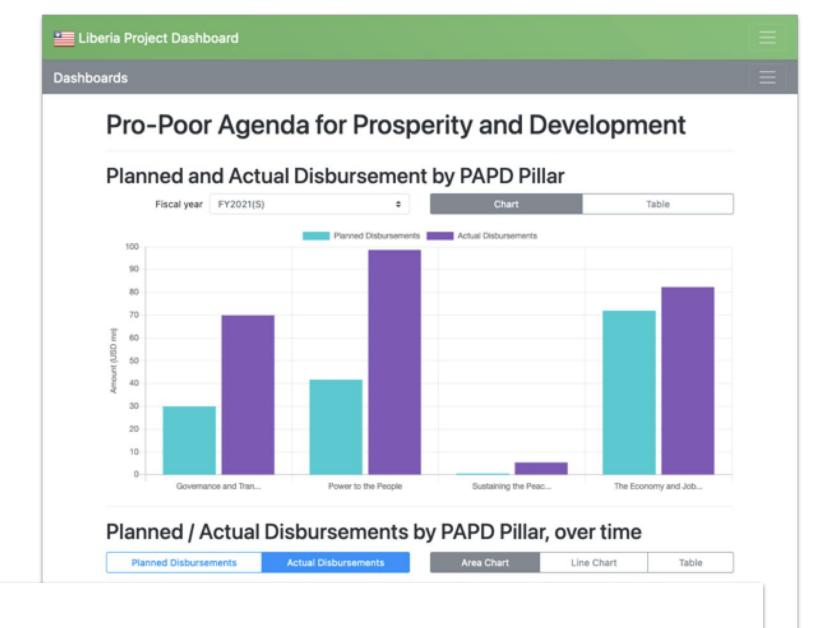
# 3. Turning attention back to development effectiveness

Using the Project Dashboard and IATI data









#### Alignment

Are projects aligned to the national development plan (PAPD)?



#### Results

These results were automatically captured from this donor's IATI data.

Title	From	То	Target	Actual	%
Direct project beneficiaries	2011- 09-01	2024- 06-28	362905.00	330822.00	91
Number of rural people with access to an all-season road	2011- 09-01	2024- 06-30	362905.00	288000.00	79
Number of staff trained in road safety	2017- 03-13	2024- 06-30	50.00	0.00	
Number of women who have their livelihood and income restored	2017- 03-13	2018- 06-30	0.00	0.00	

## Emergentally.

Emergentally GmbH Schudomastr. 45 12055 Berlin, Germany

Email: info@emergentally.com Web: https://emergentally.com

Phone: +49 30 6174 8338

Emergentally GmbH is registered with the Berlin District court Berlin (Charlottenburg) with registration number HRB 248009.